





Environmental Services Update

2024 Update on Improvements, Innovation, and Challenges



Ramona Simpson Public Works Operations Manager-Environmental/Fleet















Average Curbside Collection

National avg:TOQC avg:4.9 lbs.
per household per day4.3 lbs.
per household per day





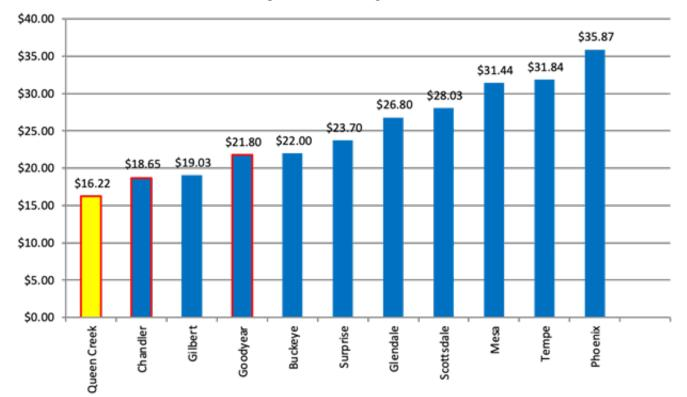








Municipal Trash & Recycling Collection Monthly Rate Comparison 2024



*Bars outlined in red denote contracted services.























Encanterra Audit

- Top contaminants:
 - Solid waste
 - Plastic bags
 - Yard waste
- 6% contamination decrease

QC RECYCLES! THIS THESE ITEMS CAN GO IN YOUR RECYCLING CART: THAT! KEEP THESE ITEMS OUT OF YOUR RECYCLING CART: -FOOD WASTE STYROFOAM PLASTIC BAGS PLASTICS* CARTONS* & WRAP YARD WASTE S CLI MRF Tour DIADED PIZZA BOXES \otimes ALUMINUM & METAL CANS WRAPPING / Food and Soda Car Steel Cans to other metals are acces METALS PAPER TOWELS ORRUGATED CARDBOARD MOTOR OIL HAZARDOUS RIGID PLASTICS MATERIALS other glass is acce



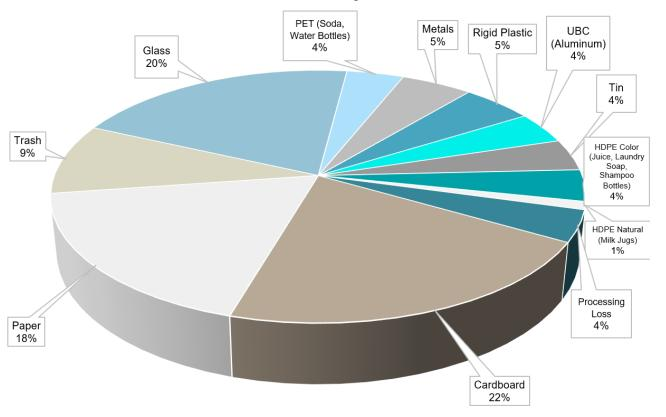








Residential Curbside Recycling Breakdown by Material





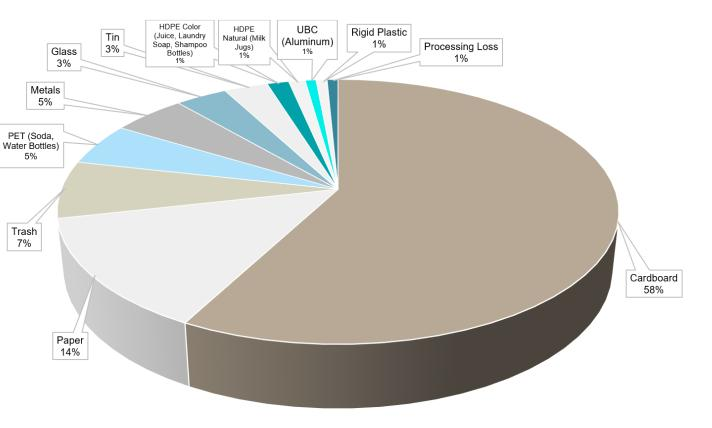








Recycling Center Material Breakdown













WHAT'S NEW?











QC Recycles events update

- 132.124 tons collected so far this fiscal year at all QC Recycles events (most ever!)
- **566** vehicles through our October event (most ever!)
- Improved event flow with double lanes
- Addition of Stardust













Construction Materials Collection

- Stardust (nonprofit reuse organization) new partner of QC Recycles events
- Expanded resident offerings
 - Construction materials
 - Large furniture
 - Home remodeling- excess materials
- Increased diversion from landfill
- 8.5 tons of construction materials collected since October













Glass Recycling Pilot Program

- Glass-only roll-off container at QC Recycling Center
- Taken directly to SMI for recycling
- 19.62 tons of glass collected so far this fiscal year
- This reduced glass in the other containers by 60%















Bigbelly Pilot Program Update

- Supply chain delays and multiple splash pad closures last season
- 2024 will be first full season to collect data
- Decreased observable contamination
- Positive feedback from Grounds and Parks and Recreation team members
- In the past six months:
 - 572 gallons of recycling collected
 - 600 gallons of waste collected











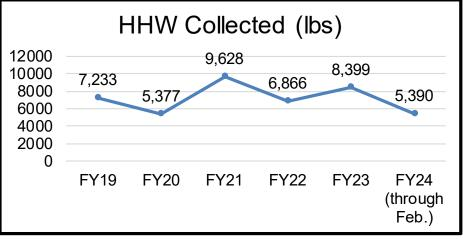


Household Hazardous Waste Collected

- IGA with Town of Gilbert
- Materials collected:
 - Batteries
 - Light bulbs
 - Antifreeze
 - Household cleaners
 - Pesticides
 - Pool chemicals
 - Oil-based paints
 - Motor oil



Swap Shop







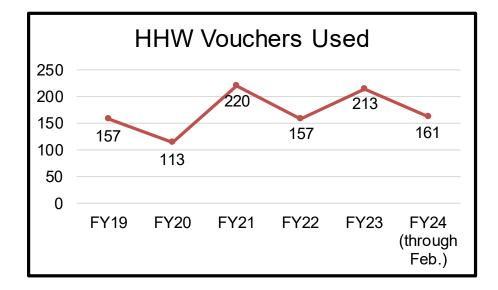






Household Hazardous Waste Vouchers

Increase vouchers available to Town of Queen Creek from 20 to
32 per month













WHAT'S NEXT?









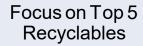


Key Recycling Emphases

Contamination

"Wish-cycling"











ALUMINUA CANS











Air Quality and Stormwater

- Water bill insert and QC Current content
- Website information
- Social media outreach
- Classroom education















Earth Month is here!

- Earth Month Proclamation
- Activity calendar with stormwater pollution prevention, air quality, recycling, and other environmental content
- Online resources
- Cardboard Box Car "Drive-in" Movie this Friday
- April 20 QC Recycles event
- Social media campaign

















Bigbelly pilot results and next steps



Glass recycling pilot results and next steps



ASU research for multi-

family recycling













Questions?











Recycling Revenue by FY

